Murrey Math 60 Year Time Price Cycle Report Card: Grade A+++

Murrey's Six Month Report Card

Murrey went: April 13 2007 Dallas Fort Worth Texas Shoot Out – for Profits

Murrey Math Challenge versus **CBSTA Conference** Commodity Brokers "Secret" Technical Analysis Conference

"Old School" random guess Technicians against Murrey's MBA: .00152587890625

Billion Dollar Commodity Funds Against The Murrey Math Trading System

Good ole Tennessee "ass whopping" Bring it on boys; show us what you got and back it up with profits.

If buy and Hold and random guess investing works, why are 25% of all US "workers" still 'losers" in their mutual funds from March 24 2000?

T. Henning Murrey is the (most) hated genius in Nashville, TN for wanting to help people get rich off 5th grade math: Murrey Math.

Oct. 09 1992 to Oct. 09 1993

T. Henning Murrey **proved there are no random reverses,** if you find the (one) number: M'\$pie = 3.125 which will force every answer (reverse) to end in a (0) or (5): Numbers: Torah.

Random guess reverses should make as much profit per year as (exact) exits with 6.25, 9.375, 12.50 or + 18.75% profit in one year with Murrey Math, everything is random.

12.50 year Nashville Secret Revealed, finally: sign up now

There are no random reverses. All markets are random: choose.

Proof: Murrey Math Works

By T.H. Murrey

Murrey uses his Birthday Oct. 09 And one number: M'\$pie = 3.125 to project every future price reversal off Murrey's Law of Distribution: 12.50% Rule.

Oct. 09 1995

Dow 30 Index at 4,687.50

Murrey went around town telling all the experts: "Expect all time highs to be: $4,687.50 \ge 2 = 9,375; 4,687.50 \ge 250\% =$ $11,718.75 \text{ or } 4,687.50 \ge 300\% = 14,062.50.$

World Record MM Prediction by T. Henning Murrey: Nashville

07.17.07 Dow 30 at 14,062.50 10.08.07 Dow 30 at 14,062.50

Oct. 09 1996 Dow 30 Index at 5,937.50 Murrey went around town telling all the experts: "Expect all time highs to be: $5,937.50 \ge 2 = 11,875$.

01.14.2000 Dow 30 (near) 11,875 All Time Highs off Murrey Math **Oct. 09 1998**

Dow 30 Index at 7.500_MM 0/8th MM 0/8th at 7,500

MM 8/8th at 12,500

MM 7/8th move up at 11,875 and the odds are 96.875% it will stall and fall toward 10,000. Murrey predicted 10.09.98 close above 10,625 for (4 to 7) days in a row, would force short cover squeeze toward 11,875.

<u>Oct. 09 1998</u> Nasdaq Index at 2,500 In two years it doubled to 2,500 + 156.25 points on March 24 2000.

Irvine, Ca. MM Classes March 24 2000 Murrey predicted "crash"

W.D. Ganns Astrological formula for Stocks and Futures SUPER TIMING



In SUPER TIMING this formula is shown in detail. All of Ganns public predictions were analyzed to reveal the one common factor. Supertiming explains all of Ganns predictions by using the one formula. It shows you which planet will be signaling the next trend turn and it works on all markets. As well as Ganns timing method there is the price target method which is demonstrated by his predictions and from real life examples in recent markets (this is not a planets longitude converted to price). The real answer is in Supertiming where you will learn the pattern combination that is found in all of Ganns predictions both long and short term. You will see how this works on a swing basis as we work through whole sequences of short term trades that Gann actually did. You will see why he entered the market when he did and the reason he took profits only to re enter at a better price the next day. This also contains all the trades in the book plus nearly 100 years of the Dows major highs and lows so you can see how well it has worked. **Price: \$250.00** includes shipping world wide. Also available is his new Profitable Forecasting Master Course **Price: \$460.00** Also now available:

NEW

W.D. Gann's The Astrological Method Master Time Factor

Learn WD. Gann's Master Time Factor to accurately Forecast Forex, Stocks & Commodities. This Video Course on DVD will demonstrate step by step how you can use the Master Time Factor for any market. Even if you are a total novice, the clear explainations will leave you in no doubt how to find the pulse of the market. **Price: \$195.00**

Call Traders World at 800-288-4266 or go to www.tradersworld.com

Result: Crash down -50% for S&P 500 Index and – 87.50% for NQ.

VIX Index: CBOE

Market Reversal Indicator Accuracy 100% (when you set numbers to MM Trading Lines)

Bob Whaley:

Vanderbilt University: MBA Owen Graduate School of Business

Bob Whaley:

Developed the Volatility Index for CBOE: Chicago Board of Options Exchange

Feb. 2006: Chicago, IL.

Martyreports (back to) <u>James Bittman</u>, Harvard MBA, PHD, Head of CBOE Education Department Murrey Math Works with VIX.

June 17, 18 19 2006 Chicago

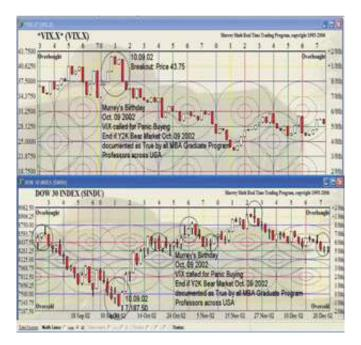
CBOE: Education Department Murrey "presents" S&P 500 Index and Dow 30 Index reversing off: VIX Index.

VIX Index 100% Accurate Oct. 09 1998 VIX Index at 7/8th on 46.875 MM 7/8th = Strongest Sell Signal Oct. 09 1998

Dow 30 Index at 7,500 MM 0/8 $^{\rm th}$

Start of $625 \ge (5) + 5/8^{\text{th}}$ run up of $3,125 \text{ then} + 1/8^{\text{th}}$ of 625 or + 3,750 points major MM $3/8^{\text{th}}$ of $1,250 \ge 3,750$ to call for all time highs at 11,875.

The 2nd most printed book: **Tao Te Ching** reports your mindset to money and profits not knowledge and understanding of yourself.



Tao Te Ching

"What is the use to chase the "rabbit" when it is on the wrong path toward its goal?"

Disclaimer:

Every price of every market you "see" has (never) been altered or tampered with by Murrey Math.

Bob Whaley

Vanderbilt University: MBA

Owen Graduate School of Business: Developed the VIX Index for CBOE, so he will verity (every) number and every reversal signal by the VIX Index to be 100% accurate and nothing altered.

Your "higher authority" MBA Program Professor and "local" stock broker will "sign off" these numbers to be 100% accurate as presented by **Rupert Murdock**, Australian Billionaire and DJ: Dow Jones Data Service owned by the Bancroft Family since 1897.

VIX Index signals all major reveres when you set them to Murrey Math.

April 2000: VIX Index

Price at 25.00 on MM 4/8th MM 0/8th at 0.00 MM 8/8th at 50.00 MM 1/8th = 6.25 MM 7/8th at 43.75 (yellow) fast reverse down MM Trading Line

Twin Towers Attack

Sept. 10 2001 Sept. 20 2001: Vix Index at 43.75

100% Accurate best odds to go long in Dow 30 Index down at 8,125 on MM $1/8^{th}$ (yellow) fast reverse up MM Trading Line after it had fallen 1,250 x (3) = - 3,750 down from 11,875 on Jan. 14 2000 all time highs of Dow 30 Index.

Oct. 09 2002 End of Y2K E Commerce Bear VIX Index at 43.74 at MM 7/8th

Which was 100% accurate Signal to go long and Dow 30 Index went up from 7,187.50 to 9,062.50 or up + 1,875 points or 1,250 + 625.

Oct. 09 1999 VIX Index price at 25.00 on 4/8th MM 0/8th at 12.50 MM 8/8th at 37.50 MM 1/8th = 3.125

Jan. 14 2000 on Dow 30 Index all time highs

VIX Index down at 18.75

Vix Index went up + $5/8^{th}$ to 34.3475 and down at 18.75 signaled sell off of Dow 30 Index.

Sept. 10 2001

VIX Index price at 31.25 on

MM $6/8^{\text{th}}$ the next day Twin Towers "hit" and VIX Index went up to MM + $2/8^{\text{th}}$ at 43.75 which was the Breakout toward higher highs and the VIX Index signaled a reversal down, which signaled a massive buy program up.

Please look at the years:

Oct. 09 1999 to Feb. 10 2008 and **you will** see the VIX Index signaled every reverse, when its numbers were set to Murrey Math.

Thanks to VIX Index developer **Bob Whaley:** Vanderbilt University: MBA Owen Graduate School of Business

Bob Whaley:

Developed the Volatility Index for CBOE: Chicago Board of Options Exchange in a paper when he was a **Professor at Duke** University at Fuqua's School of Business.

Bob Whaley says: "In my experience the people who are strong researchers are also strong teachers and want to help shape the institution in many ways."

Since Oct. 1999 T. Henning Murrey has researched and perfected the VIX Index to be 100% accurate market Reversal Signal when its daily or intraday numbers are set to Murrey Math.

Vanderbilt University

Owen Graduate School of Business Dean: James Bradford states: "Vanderbilt wants to be a Tier One Research institution and is aided by Bill Christie, Joe Blackburn and Hons Stoll we are."

Historical Note: 1990's

CBOT Chairman: Mr. Patrick Arbor speaks at Vanderbilt's Owen Graduate School of Business

Meanwhile: Two Days later

Chicago: CBOT Chairman's Private Conference Room Murrey was the invited guest of Chairman Patrick Arbor by Nashville CBOT "seat owner" Joe Prim and Tom Robinson, who has been a friend of Hons since 1990's. Mr. Arbor mentioned he had been escorted around Nashville by "Jimmy" Bradford of JC Bradford. The next week Murrey mentions his visit with Chairman Patrick Arbor at CBOT in Chicago, with Murrey's West End High School friend, Ronald Scott, who was head of JC Bradford's Bond Department: small trading world.

Since Oct. 09 1999

T. Henning Murrey has taught MBA Classes all over the "trading world" and shows students how to "see" major market reverses using the VIX Index, Tick, ADVDEC and Trin.*

July 2007

Chicago: CME Floor "pits"

Murrey takes his commodity student brokers to floor for guided tour: on the wall separate from all other data in a group to itself: are four lines: 1) VIX Index numbers, 2) Trin numbers, 3) Advance – Decline numbers and 4) Tick numbers.

What does this mean?

All the pros on the floor are watching the "true" reversers.

There are (only) four ways to make profits investing: 1) Buy and Hold and Pray the US Economy moves higher during your forward Time Horizon: 2) Fibonacci %, 3) Gann Extremes, 4) Murrey Math.

Murrey Math has all the (other) three built into its Pure Math Logic.

If you could get it all in one software program, why use "random guess?"

The Way of Pure Logic: Murrey Math Trading System: 1992 – 93

Tao Te Ching

When the superior man hears the Way, he is scarcely ale to put it into practice.

When the middling man hears the Way, he appears to preserve it, now to lose it.

When the inferior man hears the Way, he laughs at it loudly.

If he did (not) laugh, it would not be fit

Subscriber to Traders World Magazine via your computer:

- Act now and will give you three free bonuses:
- 1) W.D. Gann's Square of Nine in Excel Format
- 2) Gann's 29 Trading Secrets

3) A month's free subscription to both the Winkleman's S&P and Soybean Trading Letter. A combined value of over \$100.00

www.tradersworld.com/subscribe

Are you aware that W.D. Gann used his trading more than he published and that's why so many traders following his courses and books actually lose money?

My name is Jack Winkleman. For many years that was my story also. I studied Gann and was unable to accumulate profitable trades. I read more Gann books and courses with the same results. Gann simply did not explain his methods for such accurate trading.

In search, I discovered a number that is common to all markets working with both time and price. After that discovery and using its timing factors, margin calls became a thing of the past. The more I used the method the more of the number I saw in Gann's work. This is the method I have used in my weekly newsletters covering the Soybeans and S&P futures market. The forecasts of this newsletter are a matter of record.

Get a free trial to my newsletters. I also give personal Gann seminars for \$2,500 and \$4,500.1 also have the book "Simple Secrets of the Trading Master" \$90.00 + S&H.

Futures and option trading is inherently risky. All decisions made should be your own. Always use stops.

Get an Extended CWS Premium Warranty for your Trading Computer



- Hordware & Safety Sissues
- Remote Virus & Spyware Removal
- Next Business Day Onsite Repair
- Covers All Ports & Labor
- 103 of FREE Online Data Starce





Welcome to Online Trader Central, the Virtual Conference site brought to you with hotComm technology from 1stWorks.

Online Trader Central is the next generation conference service where Traders can discover new resources to improve their trading success 3D images of exhibitor booths, presentation halls and meeting rooms, just like a live trade show. Stop by any interesting booth or click on a web link to learn more.

Like any good trade show, live presentations are essential. Each week there are several informative and educational events scheduled in the main Presentation Hall. Live interactive highly-visual presentations are more engaging than recorded videos so attendee interaction and presenter impact are maximized.

Visit us now at www.onlinetradercentral.com

Exhibitors - let us create a customized booth for your permanent presence in this virtual Hall. Your marketing efforts will be greatly enhanced as th Online Trader Central site becomes the single most visited location for traders of all types.

For more information about becoming an Exhibitor, please call Kevin Driscoll at 508-877-9973

to be the Way.

Black and Gold converts to: Living the Purple Promise: FDX Karen Rogers' 23 years x 12 jobs

Owen Graduate School: believes: "word of mouth advertising for a small business is best."

She loves "murder mysteries" but knows there is no mystery why her stock FDX: FedEx goes up or down.

Please look at FDX chart: Oct. 09 2005 price at 87.50



MM 0/8th at 75.00 MM 8/8th at 125.00 MM 1/8th at 6.25

Murrey predicted at 87.50 FDX moves up + $5/8^{th}$ to 118.75 on MM $7/8^{th}$ will create "sell" signal down.

FDX failed (5) times to move above MM 7/8th at 118.75 and Gann said in 1942: "Five tops failures are great profit opportunities to short."

Murrey Math states: Oct. 09 2005

"If FDX closes below 93.75 if it goes up and touches 100, will force it down to: 81.25, 75 or 68.75."

Murrey's Harmonic Balance:

+ $3/8^{th}$ to $- 3/8^{th}$ MM $4/8^{th}$ at 100.00 MM $- 3/8^{th} = 81.25$ MM $+ 3/8^{th} = 118.75$ Actual Highs at 121.875

Coincidence: 2000 highs in US dollar Index at 121.875

Coincidence: Sept. 20 2001 lows in Dow 30 Index at 8,125.

The Law of Murrey:

Look for major USA cash and futures markets to reverse off Oct. 09 and Murrey's M'\$pie = 3.125.

1942 1987 1997 2000 2002 2007

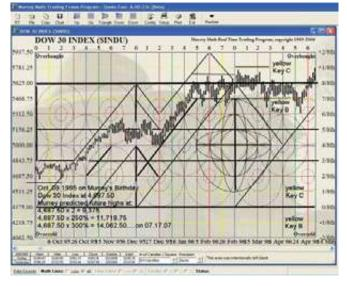
1987 - 2007: Murrey's 20 Yr. Cycle 2002 to 2007 Murrey's 5 Yr. Cycle 1942 to 2002 Murrey's 60 Yr. Cycle

Law of Murrey

Set your business' birth to your birthday: Oct. 09 1942 Oct. 09 92

Oct. 09 '42 Oct. 09 '92 50 Yr. Cycle Murrey Math **born** Oct. 09 1992

Y2K Bear Market over: Oct. 09 '02



Your broker will verify it true.

All Time Highs in Dow 30 Index and S&P 500 on Oct. 09 2007 Your broker will verify it true.

Oct. 09 1987 Dow 30 at 2,656.25 Your broker will verify it true.

Oct. 09 1997 Dow at 8,095 Your broker will verify it true.

You must have your profit - brain set to start over (every) Oct. 09.

Go (back) and review: Murrey's Time - Price Cycles: memorize.

Murrey's Law

Percentages predict all higher highs Vitruvius Pollonius 1 AD, Gann 1942; Fibonacci 1187 AD, Leonardo da Vince on Oct. 09 1492, then Murrey Oct. 09 1992 "figured out" the (exact) 3/8th and 5/8th moves for all "living things."

Murrey's Law

"All things want to expand + 3/8th or + 5/8th and rest or retreat."

After markets move up + $5/8^{th}$ they want to slow down at + 6/8th, since markets want to move up (odd) 1/8th and down (even) $1/8^{th}$.

96.875% odds markets want to stall after they move up + 7/8th (87.50%) or 875% from old lows.*



Oct. 09 2002 End Y2K Bear Market

MURREY MATH SUPPLIES

The MurreyMath Trading Frame software program will automatically decide for you if a market is Over Bought or Over Sold, and


The MurreyMath Trading Frame Software • All Gann Lines (8/8ths)

- Set Parallel Momentum Lines
 - Set Speed Angles (7)
- · All Squares in Time Lines

• All Vertical Time Lines

- Entry Price Points
- · Set all Overbought/Oversold Lines
- Set 5 Circles of Conflict
- Set Learning Mode Data
- Present "Best Entry Price"
 - · Present Daily Volume differential • Sell 50.% of Position Price Points
- **PRICE \$1000.00**

End-of-Day version includes: One Set of Software, Murrey Math Book, CD Learning Lessons & EMail Updates



Dow 30 Index down at 7,187.50, so + 5/8th (1,250 x 5) = +6,250 + 7,187.50 = 13,437.50: Binary Regression: + 625 = 14,062.50 + 312.50 = 14,375.

Result: Oct. 09 2007

Dow Futures March 2008 at 14,375

Confirm this Truth with your broker and they will say (no) it was luck or it didn't matter: stay long and lose.

Oct. 09 1997 Ten Yr. Cycle 1987 Oct. 09 1997 Dow 30 at 8,095 $8,095 \ge 1.75\% = 14,166.25$

Oct. 09 2007 Dow 30 at 14,166.25

World Record Prediction by THM

By predicting the (exact) highs ten years forward by multiplying the price of the Dow 30 Index on his birthday by: 3/8th, 5/8th or 6/8th.

Tao Te Ching

"The Way gave birth to unity.

Unity gave birth to duality,

Duality gave birth to Trinity,

Trinity gave birth to the myriad creatures. The myriad creatures bear (yin) on their backs and embrace (yang) in their bosoms.

They neutralize these vapors and thereby achieve harmony."

Awards Won by T. Henning Murrey the past 15.625 Years

Holy Grail Award* 1)

2) Illuminate Knights Templar Trophy*

- 3) Roslyn Chapel Award*
- Master of the Fives Award* 4)
- Algorithm Award Champion* 5)

1) Algorithm: Murrey's Binary Algorithm: .00152587890625 will produce all (17) Harmonic Octaves

This article is extremely large with many charts. Because of its length, we could not put the entire article in this issue. The remainder of the article is available online at: www.tradersworld.com/murrey44